ELECTRIC ARTICULATING BOOM LIFTS **AB16EJ PLUS (AB520EJ PLUS)**

Compliant with CE/ANSI/CSA/EAC standards

PRODUCT HIGHLIGHTS

Excellent Rough Terrain Performance

- Smooth off-road and quiet indoor and outdoor operation
- 4WD, 40% gradeability
- Standard active oscillating axle, excellent terrain ability

Optimal Safety and Reliability

- 5 inch smart display for easy machine status and fault diagnostics
- Auxiliary power system, electrical emergency lowering
- Rexroth controller complies with ISO13849 standard

Both main boom and secondary boom are equipped with dual channel angle sensors

Best Productivity and Easy Maintenance

Triple load capacity of 250kg/340kg/454kg, max platform occupantsup to 3 persons

Standard AGM maintenance free battery minimizes maintenance cost as well as providing long working time

■AC brushless lift motor, maintenance free



Standard Features			
Active oscillating function	5-in display screen	$4WD \times 2WS$	
Proportional control	Automotive-grade sleeves for all hoses	Emergency lowering system	
Hydraulic platform leveling	Max tilt rating to 5°	Load weighing system	
Tilt protection system	AC power to platform	Secondary guarding device	
Flashing beacon	Footswitch	Fault diagnosis system	
Foam-filled non-marking tires	1.83m(6') platform	Telematics-ready connector	
Options & Accessories			
1.83m(8') platform with swinging gate	Half mesh (for platform with swinging gate)	Solid tires	
1.45m (4'9") platform	Platform work light	Lithium battery	

SINOBOOM

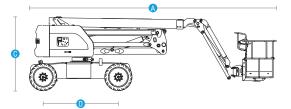
SINOBOOM.EU | INFO@SINOBOOM.EU | +31 180 225 666 Nikkelstraat 26, 2984 AM Ridderkerk, The Netherlands

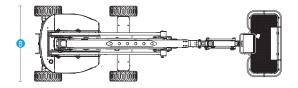
PARTNERS IN ACCESS™

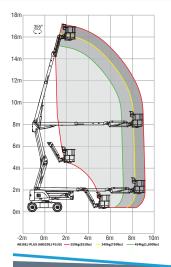
ELECTRIC ARTICULATING BOOM LIFTS **AB16EJ PLUS (AB520EJ PLUS)** Compliant with CE/ANSI/CSA/EAC standards

Model	AB16EJ Plus (AB520EJ Plus)	
Dimensions		
Max Platform Height	15.8 m(51'10")	
Max Working Height	17.8 m(58'5")	
Max Horizontal Reach(250kg/340kg/454kg)	9 m/8.1 m/7 m(29'6"/26'7"/23')	
Max Up and Over Clearance	7.9 m(25'11")	
A Stowed Length	7.6 m(24'11")	
B Stowed Width	2.3 m(7'7")	
C Stowed Height	2.25 m(7'5")	
Stowed Length (Transport)	6.1 m(20')	
Stowed Width (Transport)	2.3 m(7'7")	
Stowed Height (Transport)	3.1 m(10'2")	
D Wheelbase	2.3 m(7'7")	
Ground Clearance	0.37 m(1'3")	
Platform Dimensions (L×W×H)	1.83 m × 0.85 m × 1.1 m(6' × 2'9" × 3'7")	
Performance		
Max Platform Capacity (Unrestricted/Restricted/Restricted)	250 kg/340 kg/454 kg (551 lbs/750 lbs/1000 lbs)	
Max Platform Occupants (Unrestricted/Restricted)	2 persons/3 persons	
Drive Speed (Stowed)	5.5 km/h (3.4 mph)	
Drive Speed (Raised)	1.1 km/h (0.68 mph)	
Gradeability	40%	
Turntable Rotation	355°/ Non-continuous	
Platform Rotation	180°	
Tilt Rating	5°	
Turning Radius (Inside/Outside)	1.8 m/4.78 (5'11"/15'8")	
Turntable Tail-Swing	0.3 m (12")	
Max Allowable Side Force	400 N (90 lbf)	
Max Allowable Wind Speed	12.5 m/s (28 mph)	
Tire Spec/Type	33 imes 12 D610 (Foam-filled)	
Power		
Drive $ imes$ Steer	$4WD \times 2WS$	
Batteries	48 V, 390 Ah (lead acid AGM battery) 48 V, 315 Ah (lithium battery)	
Hydraulic Tank Capacity	64 L (14 gal (UK)/17 gal (US))	
System Voltage	12V DC	
Weight		
Weight	7,750 kg (17,086 lbs)	

Standards Compliance







CE/ANSI/CSA/EAC

SINOBOOM

PARTNERS IN ACCESS

We reserve the right to make changes to specifications. The above represents the current specifications at time of publications. 05. 2023

SINOBOOM.EU | INFO@SINOBOOM.EU | +31 180 225 666 Nikkelstraat 26, 2984 AM Ridderkerk, The Netherlands